

MISD & YouthTruth

Board Meeting Debrief



Monday, February 8th 2021 Sonya Heisters, Deputy Director

www.youthtruthsurvey.org

sonyah@youthtruthsurvey.org | 415.429.5222

National Nonprofit

Surveyed over 1.6 million students

39 states

Mission: Feedback for continuous improvement

"We now have the information and expertise to better understand our students, catalyze changes, and monitor improvements."

- John Boyd, Superintendent; Quincy School District, Washington

"YouthTruth staff is unbelievably responsive."

Ben Daley, Chief Academic
 Officer, High Tech High, California

"Our district and students are better off because of the student feedback results we have used to inform campus and district level planning."

Dr. Armando Ocaña, Director
 Dropout Prevention and School Safety,
 Rio Grande Valley, Texas

"YouthTruth is a great tool that gives school administrators important insight into their schools' performance."

Dan Leibert, Principal,
 Tech Valley High School, New York

"Our teachers have valued this information and have asked that we survey our students again this year so they can respond to the data."

Tamara Berg-Beniak, Superintendent,
 Pine Island Schools, Minnesota



Our work together over the past three years: Leading through Listening

2017-18: Spring

2018-19: Spring

2019-20: Spring → Fall 2020-21 (October)





THE GROUNDWATER APPROACH:

building a practical understanding

of structural racism





THE GROUNDWATER APPROACH



Who are we hearing from? Over 8,000 MISD Community Members!

(8,815 to be exact)

6,744 students (88%) [range = 64%-100%]

1,465 parents & guardians (15%)

606 staff

+766, or nearly 10%, more responses than the previous YouthTruth survey administration



OVERVIEW OF FINDINGS

KEY

INSIGHTS

RELATED

TO

DISTRICT

GOALS

GOAL 1: Academics

GOAL 2: Human Capital & Staffing

GOAL 3: Safety & Social-Emotional Learning (SEL)

GOAL 4: Budget, Facilities, and Finance

GOAL 5: Technology

GOAL 6: Communications



OVERVIEW OF FINDINGS

KEY INSIGHTS RELATED TO DISTRICT **GOALS** **GOAL 1:** Academics

GOAL 2: Human Capital & Staffing

GOAL 3: Safety & Social-Emotional Learning (SEL)

GOAL 4: Budget, Facilities, and Finance

GOAL 5: Technology

GOAL 6: Communications



MISD ratings in a comparative context

Color Key

0th-24th percentile 25th-49th percentile 50th-74th percentile

75th-100th percentile



DISTRICT GOAL 1

Academics: Design innovative learning environments while increasing academic rigor through aligned teaching and learning.



Goal 1: Academics

The majority of students (over 50%) across all levels rated positively in response to questions about student engagement and academic challenge.

Survey Theme	Elementary	Middle	High	
Engagement	92% ↓ 2	60% ↑ 12	54% ↑ 15	
Academic Challenge	56% ↑9	72% ↑8	62% ↑ 15	

Color Key

0th-24th	25th-49th	50th-74th	75th-100th
percentile	percentile	percentile	percentile



Goal 1: Academics

Ratings from all groups in response to questions about academic expectations fell in the top half, relative to YouthTruth's aggregate dataset.

- **Elementary School Students:** "'Does your teacher ask you to keep trying when the work gets hard?"
- Secondary School Students: "Most of my teachers don't let people give up when the work gets hard."
- **Family:** "My school sets high expectations for students."
- Staff: "My school sets high expectations for students."

Group	Elementary	Middle	High
Student	73% ↓ 5	74% ↑7	52% ↑ 10
Family	86% ↑ 4	84% ↑ 5	75% ↑ 6
Staff	89% ↑ 9	87% ↑5	76% ↑ 10



0th-24th	25th-49th	50th-74th	75th-100th
percentile	percentile	percentile	percentile



Goal 1: Academics

Ratings from all groups in response to questions about education quality fell in the top half, relative to YouthTruth's aggregate dataset.

- **High School Student:** "I am getting a high quality education at this school."
- **Family:** "My child is getting a high quality education at this school."
- Staff: "Students are getting a high quality education at this school."

Group	Elementary	Middle	High
Student	N/A	N/A	70% ↑ 10
Family	89% ↑8	87% ↑ 9	79% ↑ 7
Staff	93% ↑6	95% ↑ 4	83% † 3



0th-24th	25th-49th	50th-74th	75th-100th
percentile	percentile	percentile	percentile



Goal 1: Academics - Middle School Spotlight

Compared to other participating middle schools, middle school students' highest rated question was: "I enjoy coming to school most of the time."

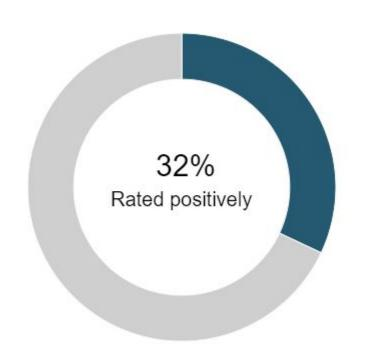
Academic Challenge Percent Positives: this table displays the percentage of respondents who chose a 4 or a 5 (4 = Agree, 5 = Strongly Agree). - Overall

Select Cohort: Typical TX school Show past results:			☐ Show/Hide columns			
Question	Your District - Oct 2020	Your District - Apr 2019	Your District - May 2018	Typical YouthTruth school	Typical TX school	Share
In order to get a good grade, I have to work hard in my classes.	88%	80%	83%	84%	83%	y 4
The work that I do for my classes makes me really think.	68%	61%	66%	62%	62%	y (2)
My teachers explain things in a way that I understand.	62%	54%	61%	57%	56%	y (2)
My teachers give me assignments that really help me learn.	63%	54%	62%	56%	58%	y 4



Goal 1: Academics - Relevance: High School Spotlight

Only about 1 in 3, or 32%, of MISD high schools students surveyed feel that what they learn in class helps them outside of school.



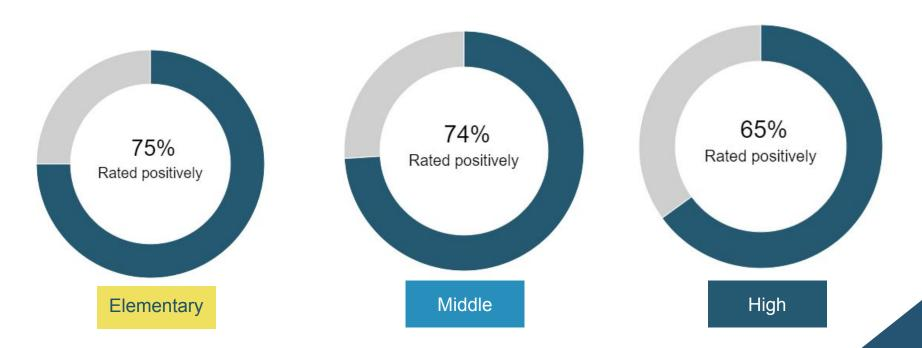


DISTRICT GOAL 3

Safety & Social-Emotional Learning: Provide a safe and secure learning environment that supports the social and emotional well-being of our school community.

Goal 3: Safety & SEL

"Do you feel safe during school?"





Goal 3: Safety & SEL (ES)

"I really feel like a part of my school's community"

65% of students surveyed at Midlothian Independent School District responded positively to the following:

Do you feel like a real part of your school community?





Goal 3: Safety & SEL (MS)

"I really feel like a part of my school's community"

I really feel like a part of my school's community.





Goal 3: Safety & SEL (HS)

"I really feel like a part of my school's community"

I really feel like part of my school's community. 0 3 = Neither agree nor disagree 5 = Strongly agree 1 = Strongly disagree 50th 75th 0th 25th 100th (2.18)(3.07)(3.26)(3.53)(4.59)3.31 Your District - Oct 2020 56th TX schools 3.05 3.09 Past results: On Off TX schools V Subgroup: None V

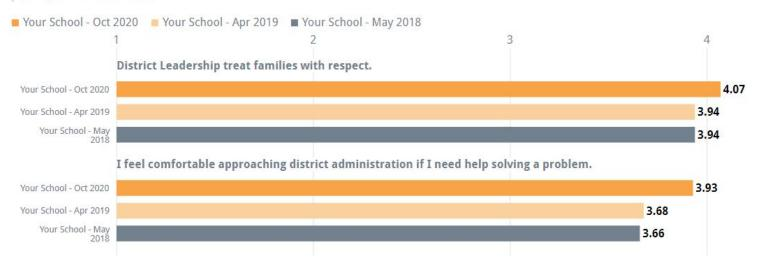


DISTRICT GOAL 6

Communications: Build a strong foundation of the MISD culture through communication to empower all stakeholders.

Goal 6: Communication Family Feedback for District Office

Responses Overall





Goal 6: Communication Staff Feedback for District Office





WHERE WE GO FROM HERE



HOW TO DO A YOUTHTRUTH DATA ACTION CYCLE:











Start at: youthtruthsurvey.org/backpack



One word.





"To **listen** is to lean in softly with a willingness to be changed by what we hear."

- Mark Nepo, poet

The exquisite Risk: Daring to Live an Authentic Life (New York: Three Rivers Press, 2005)

Image: Elementary Students at Evergreen School District (San Jose, CA) process and prioritize their YouthTruth data (2019).



THANK YOU

Sonya Heisters
Deputy Director, YouthTruth
131 Steuart Street
San Francisco, CA
sonyah@youthtruthsurvey.org
@sonyaheisters | @youth_truth
415.429.5222